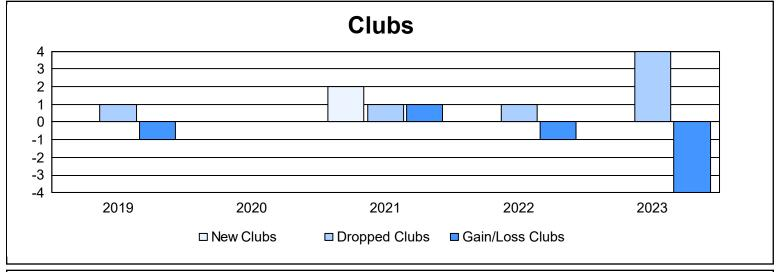
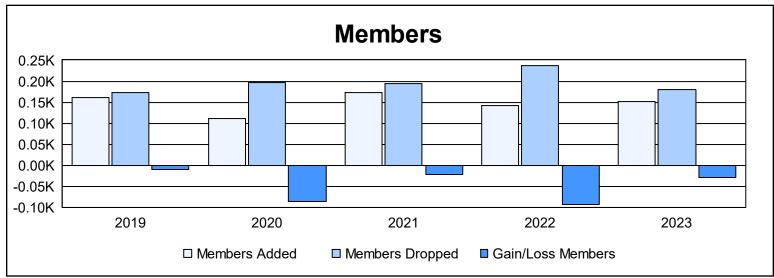
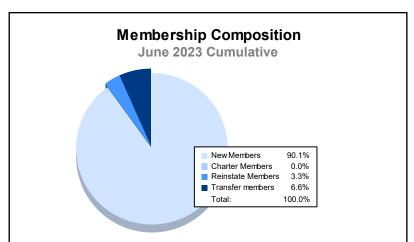
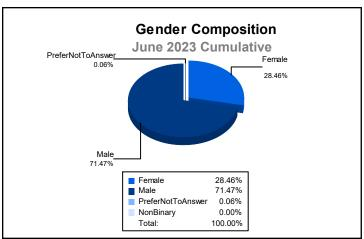
District N 1 As of June 2023 Cumulative

Year	New Clubs	Dropped Clubs	Gain/ Loss Clubs	New Members	Charter Members	Reinstate Members	Transfer Members	Total Member Added	Total Members Dropped	Gain/ Loss Members
2018-2019	0	1	-1	145	0	6	11	162	173	-11
2019-2020	0	0	0	95	1	4	11	111	197	-86
2020-2021	2	1	1	121	42	6	3	172	193	-21
2021-2022	0	1	-1	115	3	11	14	143	237	-94
2022-2023	0	4	-4	137	0	5	10	152	181	-29
Average	0	1	-1	123	9	6	10	148	196	-48









MBR0065 Page 2 of 2 12/8/2023 4:44:46PM